

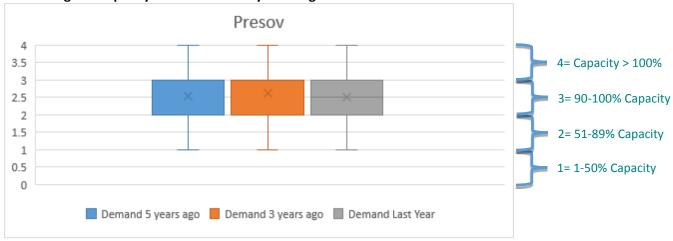




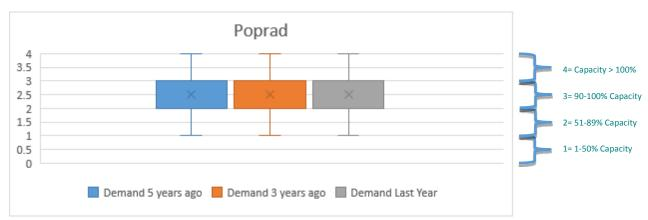


ANNEX 2.2: Study Program Capacity Utilization

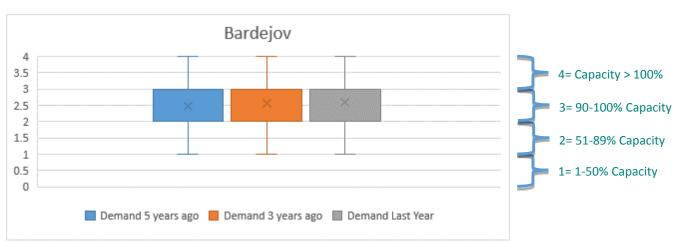
A.2.1: Program Capacity Utilization Plot by Sub-Region



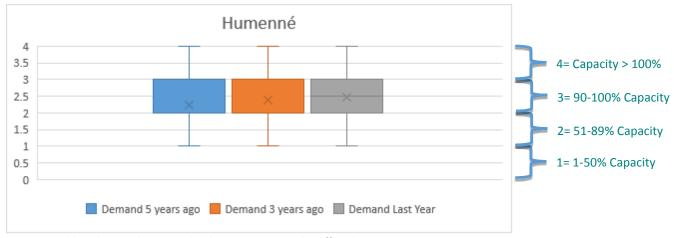
Source: World Bank Secondary VET School Survey, 2018, Bank staff analysis



Source: World Bank Secondary VET School Survey, 2018, Bank staff analysis

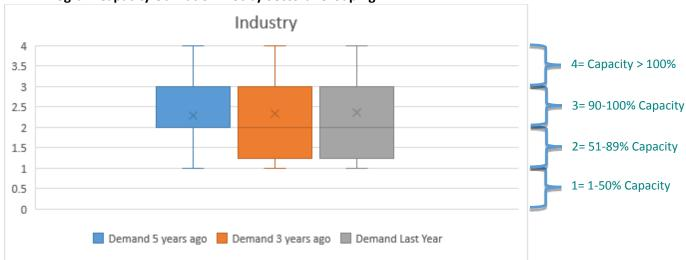


Source: World Bank Secondary VET School Survey, 2018, Bank staff analysis



Source: World Bank Secondary VET School Survey, 2018, Bank staff analysis

A.2.2: Program Capacity Utilization Plot by Sectoral Grouping



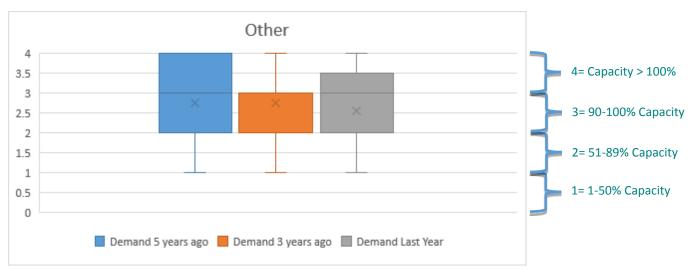
Source: World Bank Secondary VET School Survey, 2018, Bank staff analysis



Source: World Bank Secondary VET School Survey, 2018, Bank staff analysis



Source: World Bank Secondary VET School Survey, 2018, Bank staff analysis



Source: World Bank Secondary VET School Survey, 2018, Bank staff analysis